ALICE STUDENT TRAINING (K-2)



School Drills

- What drills do we have?
- How do we practice the drill?
- Why do we practice the drill?

School Drills

Fire Drill

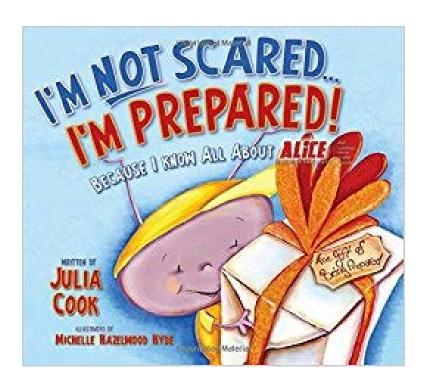


Bus Evacuation



Lockdown









in the

Lockdown

Inform

We must tell others when we've seen the around.

see us we must do things to ruin his day.

Counter

Evacuate

Leave the building

Alert



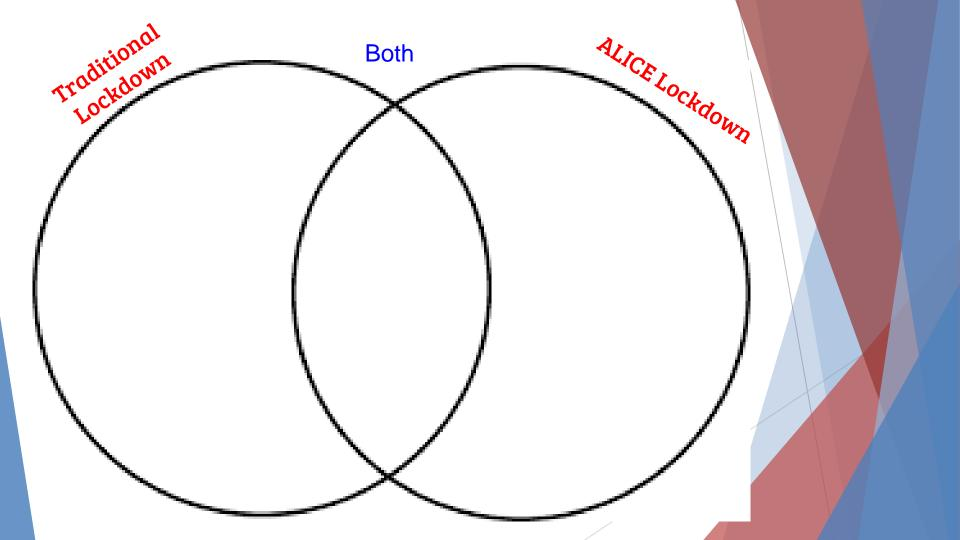
- Use your eyes and ears to notice anything unusual (different from your normal school day).
- Alert (tell) a teacher/adult if you see or hear something unusual.
- Teachers wear a school badge, visitors wear a sticker like a name tag.

Lockdown

- Teacher locks door
 - Barricade the door
 - Spread out



- Lights off
 - Stay quiet
- Prepare to evacuate or counter



Inform

 Tell (Inform) a teacher of anything out of the ordinary that you see or hear.



- Who
- What
- Where
- When
- How

Counter

Movement

Noise

Distance

Distraction

Used as a last resort

Evacuate



- Use the safest and quickest route to EXIT the building
- Leave all belongings
- Once outside—run to the rally point

The purpose is to put as much distance as possible between you and the intruder!


It's important to listen to your teacher to stay safe in school.

Why?









to all announcements!

Follow directions the 1st time!